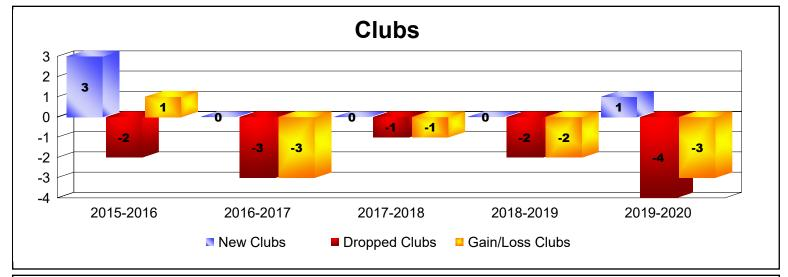
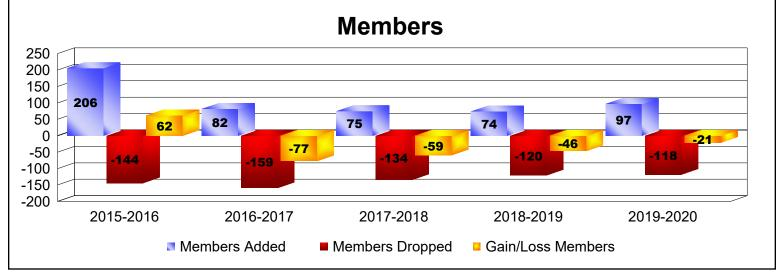
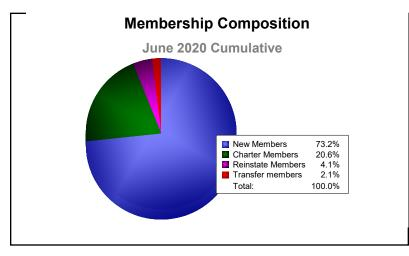
District 34 B

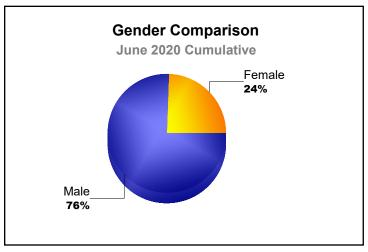
As of June 2020 Cumulative

Year	New Clubs	Dropped Clubs	Gain/ Loss Clubs	New Members	Charter Members	Reinstate Members	Transfer Members	Total Member Added	Total Members Dropped	Gain/ Loss Members
2015-2016	3	-2	1	102	89	12	3	206	-144	62
2016-2017	0	-3	-3	65	8	2	7	82	-159	-77
2017-2018	0	-1	-1	68	1	1	5	75	-134	-59
2018-2019	0	-2	-2	72	0	1	1	74	-120	-46
2019-2020	1	-4	-3	71	20	4	2	97	-118	-21
Average	1	-2	-2	76	24	4	4	107	-135	-28









MBR0065 Page 1 of 1 7/7/2020 3:47:02AM